

YEL350 SERIES 350W



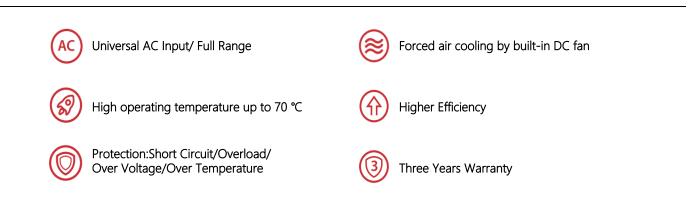
YEL series are designed with lower profile housing and for wide range AC input from 90VAC to 264VAC.

The series withstand 300VAC surge input for 5 second and operate for the temperature up to 70 °C.

The good performance can be used for industrial automation & control systems, varied equipments etc.

1

Features





Model Information

Yingjiao Part Number	DC Voltage	Rated Current	Rated Power	VOLTAGE ADJ.RANG E
YEL350-5	5V	60A	300W	4.5~5.5V
YEL350-12	12V	29A	348W	10.2~13.8V
YEL350-15	15V	23.2A	348W	13.5~18V
YEL350-24	24V	14.6A	350.4W	21.6~28.8V
YEL350-36	36V	9.7A	349.2W	32.4~39.6V
YEL350-48	48V	7.3A	350.4W	43.2~52.8V

Input

VOLTAGE RANGE	90-264VAC/127-370VDC	
FREQUENCY RANGE	47-63Hz	
EFFICIENCY(Typ.)	83.5% YEL350-5	
	85% YEL350-12	
	86% YEL350-15	
	88.0% YEL350-24	
	88.5% YEL350-36	
	89% YEL350-48	
	6.8A/115VAC	
AC CURRENT(Typ.)	3.4A/230VAC	
	COLD START 60A/115VAC	
INRUSH CURRENT(Typ.)	COLD START 60A/230VAC	
LEAKAGE CURRENT	<2mA/240VAC	

Output

RIPPLE & NOSE(max.)	150mVp-p	YEL350-5	
	150mVp-p	YEL350-12	
	150mVp-p	YEL350-15	
	150mVp-p	YEL350-24	
	200mVp-p	YEL350-36	
	200mVp-p	YEL350-48	
VOLTAGE TOLERANCE	±3.0%	YEL350-5	
	±1.5%	YEL350-12	
	±1.0%	YEL350-15	
	±1.0%	YEL350-24	
	±1.0%	YEL350-36	
	±1.0%	YEL350-48	
LINE REGULATION	±0.5%		
LOAD REGULATION	±2.0%	YEL350-5	
	±1.0%	YEL350-12	
	±0.5%	YEL350-15	
	±0.5%	YEL350-24	
	±0.5%	YEL350-36	
	±0.5%	YEL350-48	
SETUP,RISE TIME	1300ms, 50ms/230	VAC at full load	
	1300ms, 50ms/115	/AC at full load	
HOLD UP TIME (Typ.)	16ms/230VAC at fu	III load	
· ·	12ms/115VAC at fu	l load	

Protection

OVER LOAD	110%-140% Rated Output Power
	5-36V Hiccup mode, recovers automatically after fault condition is removed.
	48V Shut down and latch off o/p voltage, re-power on to recover.
OVER VOLTAGE	5V:5.75~6.75V
	12V:13.8~16.2V
	15V:18~21V
	24V:28.8~33.6V
	36V:41.4~46.8V
	48V:55.2~64.8V
	5-36V Hiccup mode, recovers automatically after fault condition is removed.
	48V Shut down and latch off o/p voltage, re-power on to recover.
OVER TEMPERATURE	5-36V Hiccup mode, recovers automatically after fault condition is removed.
	48V Shut down and latch off o/p voltage, re-power on to recover.

Environment

WORKING TEMP.	-30 °C to +70 °C (Refer to "Derating Curve")
Working Humidity	20 ~ 90% RH Non-Condensing
STORAGE TEMP, HUMIDITY	-40°C ~+85°C,10 ~ 95% RH non-condensing
TEMP. COEFFICIENT	± 0.03%/°C(0~50°C)
VIBRATION	10~ 500Hz, 5G 10min./1cycle, 60min. each along X, Y,Z axes
OVER VOLTAGE CATEGORY	III; According to BS EN/EN61558, BS EN/EN50178, BS EN/EN60664-1,
	BS EN/EN62477-1; altitude up to 2000 meters.
MTBF	2099.9K hrs min. Telcordia SR-332 (Bellcore);



SAFETY & EMC

SAFETY STANDARDS	BS EN/EN62368-1, BS EN/EN61558-1
WITHSTAND VOLTAGE	I/P-O/P:4KVAC I/P-FG:2KVAC O/P-FG:0.5KVAC
ISOLATION RESISTANCE	I/P-O/P, I/P-FG, O/P-FG:100M Ohms/ 500VDC/25 °C/70% RH
EMC EMISSION	Compliance to BS EN/EN55032 (CISPR32) Class B, BS EN/EN61000-3-2,-3,
EMC IMMUNITY	Compliance to BS EN/EN61000-4-2,3,4,5,6,8,11,BS EN/EN55035

Note

1.All parameters NOT specially mentioned are measured at 230VAC input, rated load and 25°C of ambient temperature.

2.Ripple&noise are measured from peak to peak with band width limit of 20MHz(0.1uf and 47uf /50V parallel

capacitor under DC output full load, AC nominal input 25 °C ambient temperature).

3.Derating may be needed under low input voltages. Please check the derating curve for more details.

4. The power supply is considered a component which will be installed into a final equipment. The final equipment must be re-confirmed that it still meets EMC directives. For guidance on how to perform these EMC tests, please refer

to"EMI testing of component power supplies."

5. The ambient temperature derating of 5°C/1000m is needed for operating altitude greater than 2000m(6500ft).

Dimensions & Weight

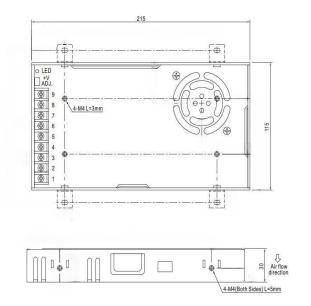
Length:	215mm/8.64in
Width:	115mm/4.53in
Height:	30mm/1.18in
Weight:	660g

Packing

Carton Size:	38 × 19.5 × 26 CM
	14.96 x 7.68 x10.24 in
Master Carton Quantities:	15pcs/Carton



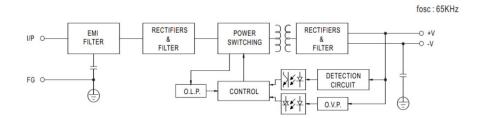
Dimensions and Installation



Input	
No.	Description
1	AC/L
2	AC/N
3	FG \pm

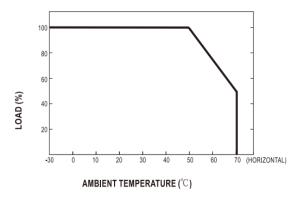
Output:	
No.	Description
4-6	DC OUTPUT -V
7-9	DC OUTPUT +V

Block Diagram





Deduction curve and temperature



Minus output and input voltage curves

